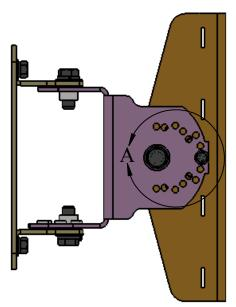
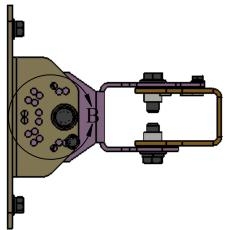


	2	1		
ZONE	DESCRIPTION			
	REVISED, REPLACE BOX, ADD BOLT			
	REPLACED TABLE 1 ON SHEET 1 PER A. FRANKLIN			
	ADD SECTION D-D SHOWIN	NG HOLE PATTERN PER CM		
4, B7, C9, D9	ADD 1/4 NUTS AND SPECIFY TORC FOR #10-32 BOLTS; STATE BR	QUE VALUE; ADD TORQUE VALUE ACKET CAN BE RE-ORIENTED		





ALL 3/8" HARDWARE TO BE TORQUED TO 20 FT-LBS.

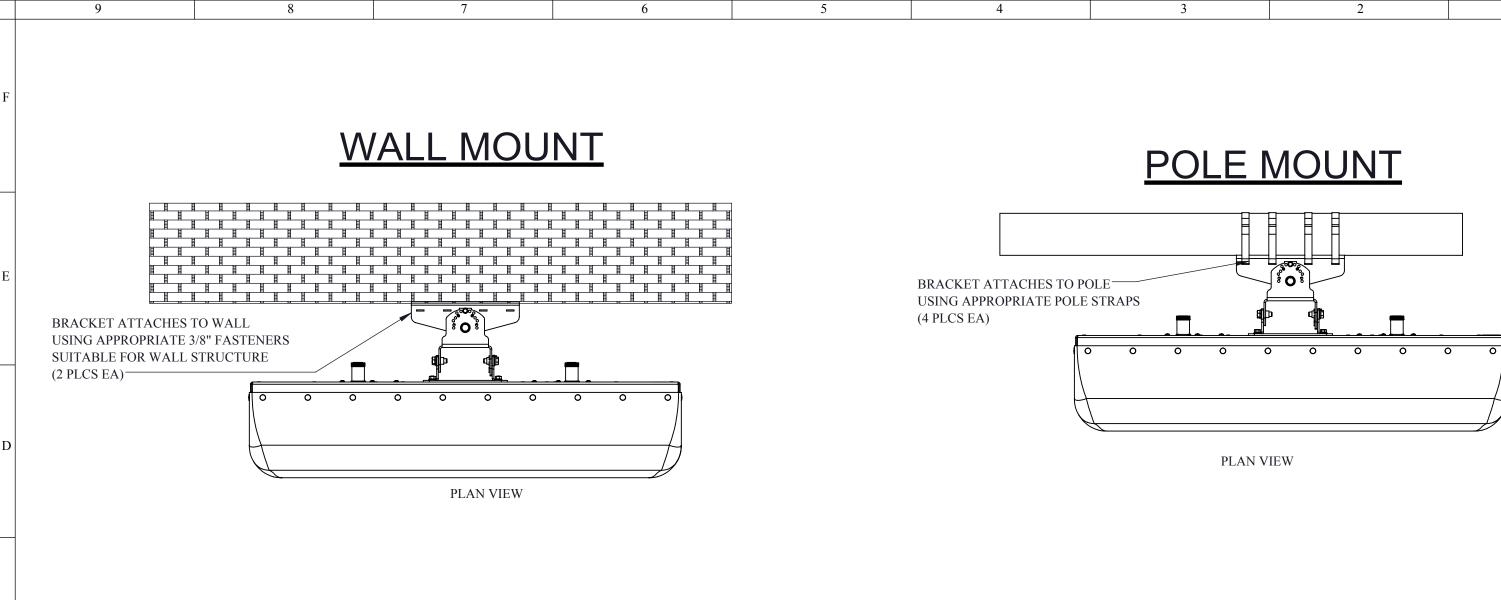
BRACKET ALLOWS TO SET ANGLES IN 5° INCREMENTS, +VE & -VE SIDES. REFER "MAXIMUM ANGLE TABLE" (TABLE -1) TO LEARN MAXIMUM ANGLE ON SPECIFIC ANTENNAS.

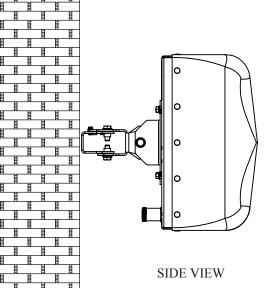
DETAIL VIEWS "A" AND "B" SHOW ANGLE ROTATION LEGENDS. REFER "AZIMUTH ROTATION TABLE" (TABLE -2) AND "MECHANICAL DOWNTILT TABLE" (TABLE -3) FOR SPECIFIC ANGLE LOCKING POSITION.

USE SUPPLIED #10-32 FASTENERS TO LOCK BRACKET AT SPECIFIC ANGLE. ALL 1/4" HARDWARE TO BE TORQUED TO 75 IN-LBS

FASTERNERS FOR WALL MOUNT AND POLE MOUNT NOT INCLUDED IN 919050 BRACKET KIT

STT.							
	INIT	DATE				ASSOCIA	TEC
VED	AL	6/13/2018		JOHN MEZZALINGUA ASSOCI 7645 HENRY CLAY BOULEV/ LIVERPOOL, NEW YORK 130 TEL, 315-431-7100			RD
VED	GJ 6/15/2018				IEL. 313-431-	/100	
			THESE DRAWINGS AND SPECIFICATIONS ARE THE PROPERTY OF				
VED	MR	6/18/2018	JOHN MEZZALINGUA ASSOCIATES AND SHALL NOT BE REPRODUCED, COPIED OR USED AS A BASIS FOR MANUFACTURI SALE OF EQUIPMENT OR DEVICES WITHOUT WRITTEN PERMISSI				
RNERS PERMISSIBLE .003 ZA (FIM)		TITLE: INSTALLATION DRAWING, STADIUM BRACKET 919050					
		DWG. NO.				REV.	
		819050-ID			D		
			CLASS:	SCALE 1:1	SHEET 1 OF 2	SIZE:	: B

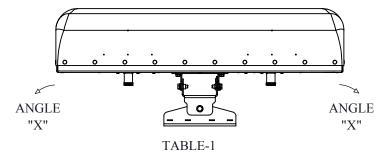




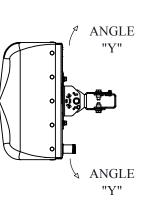
C

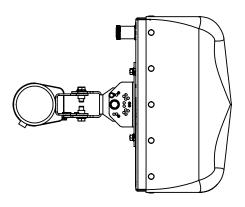
B

A



Maximum Angle (in degree)				
	Pole Mount		Wall Mount	
Antenna Size	х	Y	х	Y
1' L x 1' W	35	55	35	55
1' L x 2' W	25	55	25	55
1' L x 3' W	20	55	20	55
2' L x 2' W	25	25	25	25





1

SIDE VIEW



,	TITLE. INSTALLATION DRAWING,STADIUM BRACKET 919050				
	DWG. NO.	819050-ID		REV. D	
	SCALE 1:1	SHEET 2 OF 2	SIZE:	В	